STUDENT SATISFACTION SURVEY REPORT

Spring 2024

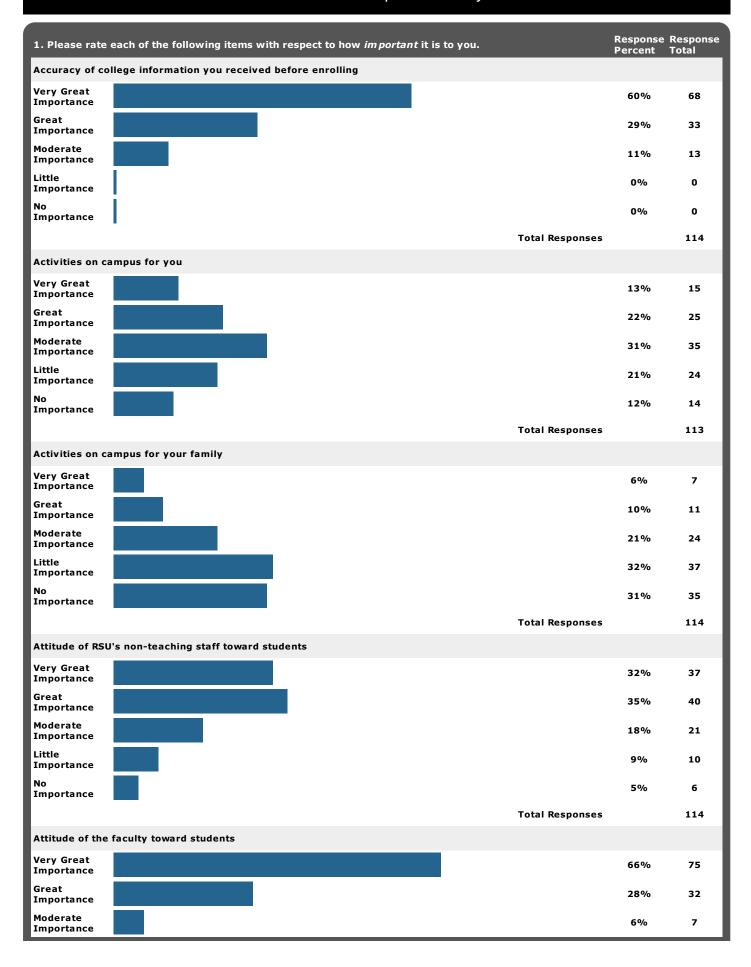
ROGERS STATE UNIVERSITY

Claremore, Oklahoma

Office of Accountability and Academics



2024 Student Opinion Survey



1. Please rate	each of the following items with respect to how <i>important</i> it is to you.			Response Total
Little Importance			0%	0
No Importance			0%	0
		Total Responses		114
Availability of Very Great	computers when you need them			
Importance Great			36% 27%	41 30
Importance Moderate			15%	17
Importance Little			12%	13
Importance No			11%	12
Importance		Total Responses	11 /0	113
Availability of	financial information prior to enrolling			
Very Great Importance			68%	78
Great Importance			21%	24
Moderate Importance			8%	9
Little Importance			2%	2
No Importance			1%	1
_		Total Responses		114
Availability of Very Great	student housing			
Importance Great			25%	29
Importance Moderate			24%	27
Importance Little			12% 13%	14 15
Importance No			25%	29
Importance		Total Responses	23 70	114
Availability of	the courses you want at times you can take them			
Very Great Importance			70%	80
Great Importance			25%	28
Moderate Importance			5%	6
Little Importance			0%	0
No Importance			0%	0
		Total Responses		114
Availability of Very Great	your advisor		4001	
Importance Great			49%	55
Importance Moderate			35% 13%	39 15
Importance			13%	13

1. Please rate each of the following items with respect to how important it is to you.	Response Percent	Response Total
Little Importance	3%	3
No Importance	1%	1
Total Respo	nses	113
Billing and fee payment procedures		
Very Great Importance	39%	45
Great Importance	40%	46
Moderate Importance	18%	20
Little Importance	3%	3
No Importance	0%	o
Total Respo	nses	114
Campus bookstore Very Great		
Importance Great	22%	25
Importance	35%	40
Moderate Importance	26%	30
Little Importance	13%	15
No Importance	4%	4
Total Respo	nses	114
Very Great	6%	7
Great Great	15%	17
Importance Moderate	27%	30
Little Little	27%	31
Importance No	25%	28
Importance Total Respo		113
Class schedule (Monday thru Thursday classes rather than Friday classes)		
Very Great Importance	53%	60
Great Importance	25%	29
Moderate Importance	11%	13
Little Importance	4%	4
No Importance	7%	8
Total Respo	nses	114
Class size relative to the type of course		
Very Great Importance	39%	45
Great Importance	24%	27
Moderate Importance	17%	19

1. Please rate	each of the following items with respect to how <i>im portant</i> it is to you.	Response Percent	Response Total
Little Importance		12%	14
No Importance		8%	9
_	Total Responses	;	114
Classroom fac	ilities		
Importance Great		38%	43
Importance Moderate		25%	28
Importance Little		23%	26
Importance No		5%	6
Importance		10%	11
Computer labs	Total Responses	3	114
Very Great Importance		26%	30
Great		25%	28
Importance Moderate		24%	27
Importance Little Importance		12%	14
No Importance		13%	15
importance	Total Responses	5	114
Concern for yo	u as an individual		
Very Great Importance		45%	51
Great Importance		29%	33
Moderate Importance		18%	20
Little Importance		7%	8
No Importance		1%	1
_	Total Responses	;	113
Course conten	t in your major field		
Importance		66%	75
Great Importance		25%	28
Moderate Importance		9%	10
Little Importance		0%	0
No Importance		1%	1
Ganaral admir	Total Responses	;	114
Very Great	sion procedures	30%	34
Importance Great		30%	34
Importance		3070	

1. Please rate each of the following items with respect to how <i>important</i> it is to you.		Response Percent	Response Total
Moderate Importance		36%	41
Little Importance		3%	3
No Importance		2%	2
	Total Responses		114
General condition of buildings and grounds			
Very Great Importance		32%	36
Great Importance		35%	40
Moderate Importance		23%	26
Little Importance		4%	5
No Importance		6%	7
	Total Responses		114
General registration procedures			
Very Great Importance		32%	37
Great Importance		40%	46
Moderate Importance		25%	28
Little Importance		3%	3
No Importance		0%	o
	Total Responses		114
Having athletic teams Very Great			
Importance Great		12%	14
Importance		12%	14
Moderate Importance		25%	28
Little Importance		21%	24
No Importance		30%	34
Opposituaities for interaching	Total Responses		114
Opportunities for internships Very Great		35%	40
Importance Great		26%	30
Importance Moderate		25%	28
Importance Little		4%	5
Importance No		10%	11
Importance	Total Responses	10 70	114
Opportunities for student employment			
Very Great Importance		37%	41
Great Importance		23%	26
2 mportance			_

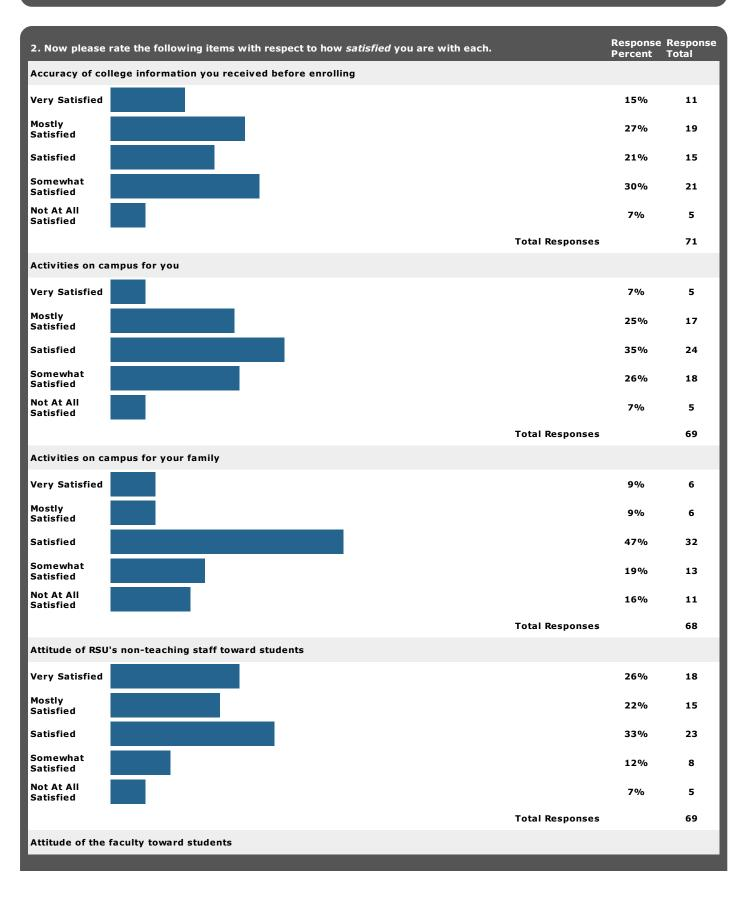
1. Please rate each of the following items with respect to how im portant it is to you.		Response Percent	Response Total
Moderate Importance		21%	23
Little Importance		10%	11
No Importance		10%	11
	Total Responses		112
Out-of-class availability of your instructors			
Very Great Importance		32%	37
Importance		34%	39
Moderate Importance		23%	26
Little Importance		8%	9
No Importance		3%	3
	Total Responses		114
Personal security/safety at this campus			
Very Great Importance		42%	48
Great Importance		32%	36
Moderate Importance		16%	18
Little Importance		4%	4
No Importance		6%	7
	Total Responses		113
Preparation you are receiving for your future occupation Very Great		56%	64
Importance Great			
Importance Moderate		27%	31
Importance Little		12%	14
Importance No		2%	2
Importance	T-1-1 P	3%	3
Purposes for which student activity fees are used	Total Responses		114
Very Great Importance		38%	43
Great		28%	32
Importance Moderate Importance		23%	26
Importance Little		5%	6
Importance No		6%	7
Importance	Total Responses		114
Quality of instruction in your major field			
Very Great Importance		77%	88
Great Importance	_	15%	17

1. Please rate	each of the following items with respect to how <i>important</i> it is to you.		Response Percent	Response Total
Moderate Importance			8%	9
Little Importance			0%	o
No Importance			0%	o
	Тс	otal Responses		114
Racial harmon	y at RSU			
Very Great Importance			39%	44
Great Importance			19%	22
Moderate Importance			18%	20
Little Importance			11%	12
No Importance			13%	15
_		otal Responses		113
Religious activ	ities and programs			
Importance Great			18%	20
Importance Moderate			18%	20
Importance			18%	20
Little Importance			11%	12
No Importance			37%	42
Basidanaa kal		otal Responses		114
Very Great	rules and regulations		6%	7
Importance Great			18%	20
Importance Moderate			33%	37
Importance Little				
Importance No			13%	15
Importance	Te	otal Responses	29%	33 112
Rules governi	ng student conduct at RSU	otal icapolises		-112
Very Great Importance			16%	18
Great Importance			25%	29
Moderate Importance			36%	41
Little Importance			13%	15
No			10%	11
Importance	To	otal Responses		114
Science labora	itory facilities			
Very Great Importance			27%	31
Great Importance			17%	19

1. Please rate each of the following items with respect to how <i>important</i> it is to you.	Response Percent	Response Total
Moderate Importance	32%	36
Little Importance	8%	9
No Importance	17%	19
Total Responses	i	114
Student government		
Very Great Importance	11%	13
Great Importance	18%	20
Moderate Importance	29%	33
Little Importance	19%	22
No Importance	23%	26
Total Responses	i	114
Student voice in university policies Very Great	35%	40
Importance Great	24%	27
Importance Moderate	23%	26
Importance Little	7%	8
Importance No	11%	13
Importance Total Responses		114
Study areas		
Very Great Importance	35%	40
Great Importance	28%	32
Moderate Importance	18%	21
Little Importance	9%	10
No Importance	10%	11
Total Responses	í	114
Value of the information provided by your advisor		
Very Great Importance	67%	76
Great Importance	21%	24
Moderate Importance	9%	10
Little Importance	3%	3
No Importance	1%	1
Total Responses		114
Variety of courses offered at RSU Very Great	44.	
Importance Great	63%	72
Importance	25%	29

1. Please rate each of the following items with respect to how important it is to you.	Response Percent	Response Total
Moderate Importance	10%	11
Little Importance	1%	1
No Importance	1%	1
Total Responses		114
Thinking critically and creatively		
Very Great Importance	57%	64
Great Importance	27%	30
Moderate Importance	11%	12
Little Importance	2%	2
No Importance	4%	4
Total Responses		112
Acquiring, analyzing, and evaluating knowledge of human cultures and the physical and natural world		
Very Great Importance	38%	43
Great Importance	26%	29
Moderate Importance	25%	28
Little Importance	5%	6
No Importance	6%	7
Total Responses		113
Using written, oral, and visual communication effectively		
Very Great Importance	46%	51
Great Importance	32%	36
Moderate Importance	21%	23
Little Importance	2%	2
No Importance	0%	o
Total Responses		112
Developing an individual perspective on the human experience, and demonstrate an understanding of diverse values	perspecti	ves and
Very Great Importance	45%	50
Great Importance	24%	27
Moderate Importance	21%	24
Little Importance	6%	7
No Importance	4%	4
Total Responses		112
Demonstrating civic knowledge and engagement, ethical reasoning, and skills for lifelong learning		
Very Great Importance	40%	45
Great Importance	33%	37

1. Please rate	each of the following items with respect to how <i>im portant</i> it is to you.	Response Percent	Response Total
Moderate Importance		17%	19
Little Importance		5%	6
No Importance		4%	5
	Total Responses		112



2. Now please rate the follow	wing items with respect to how satisfied you are with each.		Response Percent	Response Total
Very Satisfied			25%	17
Mostly Satisfied			35%	24
Satisfied			16%	11
Somewhat Satisfied			17%	12
Not At All Satisfied			7%	5
		Total Responses		69
Availability of computers wh	en you need them			
Very Satisfied			23%	16
Mostly Satisfied			13%	9
Satisfied			36%	25
Somewhat Satisfied			14%	10
Not At All Satisfied			14%	10
		Total Responses		70
Availability of financial infor	mation prior to enrolling			
Very Satisfied			17%	12
Mostly Satisfied			28%	19
Satisfied			30%	21
Somewhat Satisfied			16%	11
Not At All Satisfied	-		9%	6
Satisfied		Total Responses		69
Availability of student housi	ng			
Very Satisfied			16%	11
Mostly Satisfied			16%	11
Satisfied			43%	30
Somewhat Satisfied			13%	9
Not At All			12%	8
Satisfied		Total Responses		69
Availability of the courses ye	ou want at times you can take them			
Very Satisfied			14%	10
Mostly Satisfied			21%	15
Satisfied			16%	11
Somewhat			31%	22
Satisfied Not At All				
Satisfied		Total Posnence	17%	12 70
Availability of your advisor		Total Responses		70
Availability of your auvisor				

2. Now please rate the following items with respect to how satisfied you are with each.			Response Total
Very Satisfied		37%	26
Mostly Satisfied		21%	15
Satisfied		20%	14
Somewhat Satisfied		14%	10
Not At All Satisfied		7%	5
_	Total Responses		70
Billing and fee payment procedures			
Very Satisfied		20%	14
Mostly Satisfied		26%	18
Satisfied		34%	24
Somewhat Satisfied		14%	10
Not At All Satisfied		6%	4
_	Total Responses		70
Campus bookstore			
Very Satisfied		18%	12
Mostly Satisfied		18%	12
Satisfied		29%	20
Somewhat Satisfied		22%	15
Not At All Satisfied		13%	9
	Total Responses		68
Campus media (campus radio, TV, social media)			
Very Satisfied		10%	7
Mostly Satisfied		13%	9
Satisfied		65%	44
Somewhat Satisfied		7%	5
Not At All Satisfied		4%	3
	Total Responses		68
Class schedule (Monday thru Thursday classes rather than Friday classes)			
Very Satisfied		41%	29
Mostly Satisfied		19%	13
Satisfied		23%	16
Somewhat Satisfied		10%	7
Not At All Satisfied		7%	5
	Total Responses		70
Class size relative to the type of course			

2. Now please rate the following items with respect to how satisfied you are with each.		Response Percent	Response Total
Very Satisfied		40%	27
Mostly Satisfied		24%	16
Satisfied		31%	21
Somewhat Satisfied		1%	1
Not At All Satisfied		4%	3
	Total Responses		68
Classroom facilities			
Very Satisfied		15%	10
Mostly Satisfied		25%	17
Satisfied		37%	25
Somewhat Satisfied		15%	10
Not At All Satisfied		9%	6
	Total Responses		68
Computer labs			
Very Satisfied		15%	10
Mostly Satisfied		13%	9
Satisfied		41%	28
Somewhat Satisfied		12%	8
Not At All Satisfied		19%	13
	Total Responses		68
Concern for you as an individual			
Very Satisfied Mostly		20%	14
Satisfied		28%	19
Satisfied Somewhat		32%	22
Satisfied		14%	10
Not At All Satisfied		6%	4
Course content in your major field	Total Responses		69
Very Satisfied		23%	16
Mostly		23%	16
Satisfied Satisfied		23%	16
Somewhat			
Satisfied Not At All		17%	12
Satisfied	Total Possesses	13%	9
General admission procedures	Total Responses		69

2. Now please rate the following items with respect to how satisfied you are with each.		Response Percent	Response Total
Very Satisfied		20%	14
Mostly Satisfied		29%	20
Satisfied		30%	21
Somewhat Satisfied		14%	10
Not At All Satisfied		6%	4
	Total Responses		69
General condition of buildings and grounds			
Very Satisfied		16%	11
Mostly Satisfied		21%	14
Satisfied		32%	22
Somewhat Satisfied		22%	15
Not At All Satisfied		9%	6
	Total Responses		68
General registration procedures			
Very Satisfied		14%	10
Mostly Satisfied		27%	19
Satisfied		30%	21
Somewhat Satisfied		24%	17
Not At All Satisfied		4%	3
	Total Responses		70
Having athletic teams			
Very Satisfied		13%	9
Mostly Satisfied		9%	6
Satisfied		60%	41
Somewhat Satisfied		13%	9
Not At All Satisfied		4%	3
	Total Responses		68
Opportunities for internships			
Very Satisfied		13%	9
Mostly Satisfied		15%	10
Satisfied		44%	30
Somewhat Satisfied		16%	11
Not At All Satisfied		12%	8
	Total Responses		68
Opportunities for student employment			

2. Now please rate the following items with respect to how satisfied you are with each.		Response Percent	Response Total
Very Satisfied		19%	13
Mostly Satisfied		18%	12
Satisfied		40%	27
Somewhat Satisfied		21%	14
Not At All Satisfied		3%	2
	Total Responses		68
Out-of-class availability of your instructors			
Very Satisfied		30%	21
Mostly Satisfied		16%	11
Satisfied		33%	23
Somewhat Satisfied		16%	11
Not At All Satisfied		6%	4
	Total Responses		70
Personal security/safety at this campus			
Very Satisfied		38%	26
Mostly Satisfied		22%	15
Satisfied		29%	20
Somewhat Satisfied		3%	2
Not At All Satisfied		7%	5
	Total Responses		68
Preparation you are receiving for your future occupation		200/	
Very Satisfied Mostly		20%	14
Satisfied		23%	16
Somewhat Somewhat		23%	16
Satisfied Not At All		26%	18
Satisfied	Tatal Page	9%	6
Purposes for which student activity fees are used	Total Responses		70
Very Satisfied		9%	6
Mostly		15%	10
Satisfied Satisfied		40%	27
Somewhat		21%	14
Satisfied Not At All Satisfied		16%	11
Satisfied	Total Responses		68
Quality of instruction in your major field			

2. Now please rate the following items with respect to how satisfied you are with each		Response Percent	Response Total
Very Satisfied		27%	19
Mostly Satisfied		20%	14
Satisfied		24%	17
Somewhat Satisfied		19%	13
Not At All Satisfied		10%	7
	Total Responses		70
Racial harmony at RSU			
Very Satisfied		31%	21
Mostly Satisfied		24%	16
Satisfied		31%	21
Somewhat Satisfied		10%	7
Not At All Satisfied		4%	3
	Total Responses		68
Religious activities and programs			
Very Satisfied		21%	14
Mostly Satisfied		13%	9
Satisfied		51%	35
Somewhat Satisfied		7%	5
Not At All Satisfied		7%	5
	Total Responses		68
Residence hall rules and regulations			
Mostly		9%	6
Satisfied		18%	12
Satisfied Somewhat		50%	33
Somewhat Satisfied Not At All		14%	9
Satisfied		9%	6
Rules governing student conduct at RSU	Total Responses		66
Very Satisfied		12%	8
Mostly		19%	13
Satisfied Satisfied		57%	39
Somewhat		7%	5
Not At All		4%	3
Satisfied	Total Responses	→ 70	68
Science laboratory facilities	. otal Responses		00


2. Now please rate the following items with respect to how satisfied you are with each.	Response Percent	e Response Total
Very Satisfied	9%	6
Mostly Satisfied	13%	9
Satisfied	54%	36
Somewhat Satisfied	10%	7
Not At All Satisfied	13%	9
Total Response	es	67
Student government		
Very Satisfied	13%	9
Mostly Satisfied	15%	10
Satisfied	57%	39
Somewhat Satisfied	10%	7
Not At All Satisfied	4%	3
Total Response	es	68
Student voice in university policies		
Very Satisfied	10%	7
Mostly Satisfied	13%	9
Satisfied	49%	33
Somewhat Satisfied	13%	9
Not At All Satisfied	15%	10
Total Response	es	68
Study areas		
Very Satisfied Mostly	18%	12
Satisfied	22%	15
Satisfied Somewhat	32%	22
Satisfied	21%	14
Not At All Satisfied	7%	5
Total Response	es	68
Value of the information provided by your advisor Very Satisfied	23%	16
Mostly	23%	19
Satisfied		
Satisfied Somewhat	21%	15
Satisfied Not At All	17%	12
Satisfied	11%	8
Total Response Variety of courses offered at RSU	2 S	70

2. Now please	rate the following items with respect to how satisfied you are with each.	Response Percent	Response Total
Very Satisfied		10%	7
Mostly Satisfied		28%	19
Satisfied		25%	17
Somewhat Satisfied		28%	19
Not At All Satisfied		10%	7
	Total Responses		69
Thinking critica	lly and creatively		
Very Satisfied		28%	19
Mostly Satisfied		29%	20
Satisfied		29%	20
Somewhat Satisfied		12%	8
Not At All Satisfied		1%	1
	Total Responses		68
Acquiring, anal	yzing, and evaluating knowledge of human cultures and the physical and natural world		
Very Satisfied		26%	18
Mostly Satisfied		26%	18
Satisfied		38%	26
Somewhat Satisfied		6%	4
Not At All Satisfied		3%	2
	Total Responses		68
Using written, o	oral, and visual communication effectively		
Very Satisfied		25%	17
Mostly Satisfied		32%	22
Satisfied		33%	23
Somewhat Satisfied		9%	6
Not At All Satisfied		1%	1
	Total Responses		69
Developing an values	individual perspective on the human experience, and demonstrate an understanding of diverse	perspectiv	es and
Very Satisfied		28%	19
Mostly Satisfied		29%	20
Satisfied		35%	24
Somewhat Satisfied		6%	4
Not At All Satisfied		1%	1
	Total Responses		68
Demonstrating	civic knowledge and engagement, ethical reasoning, and skills for lifelong learning		


2. Now please rate the following items with respect to how satisfied you are with each.	Response Percent	Response Total
Very Satisfied	26%	18
Mostly Satisfied	28%	19
Satisfied	37%	25
Somewhat Satisfied	6%	4
Not At All Satisfied	3%	2
	Total Responses	68

4. Please select the program for your primary/first degree.	Response Percent	Response Total
Accounting, A.A.	0%	0
Allied Health Sciences, B.S.	2%	1
Applied Technology, B.T.	3%	2
Applied Technology, A.A.S.	0%	0
Biology, B.S.	12%	7
Biological Sciences, A.S.	0%	0
Business Administration, B.S.	9%	5
Business Administration, A.A.	0%	0
Business Information Technology, B.S.	2%	1
Communications, B.A.	2%	1
Computer Science, A.S.	0%	0
Community Counseling, B.S.	5%	3
Criminal Justice Studies, A.A.	0%	0
Elementary Education, B.A. (through Cameron University)	0%	0
Elementary Education, A.A.	0%	0
Emergency Medical Services, A.A.S.	0%	0
Game Development, B.S.	3%	2
General Studies, B.G.S.	3%	2
History, B.A.	3%	2
Justice Administration, B.S.	2%	1
Liberal Art, B.A.	5%	3
Liberal Arts, A.A.	0%	0
Military History, B.A.	0%	0

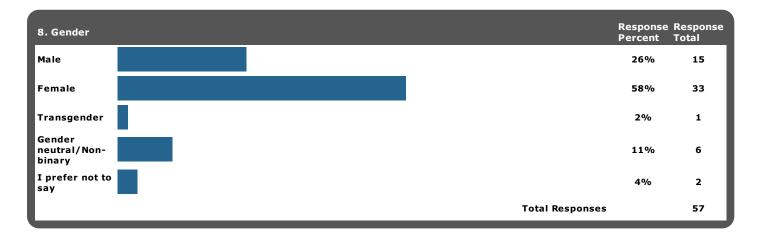
4. Please select the program for your primary/first degree.	Response Percent	Response Total
Nursing, B.S.	14%	8
Nursing, A.A.S.	0%	0
Organizational Leadership, B.S.	0%	0
Physical Science, A.S.	0%	0
Public Affairs, B.A.	2%	1
Secondary Education, A.A.	0%	0
Social Science, B.S.	9%	5
Social Science, A.A.	2%	1
Sport Management, B.S.	0%	0
Visual Arts, B.F.A.	5%	3
Other	17%	10
Total Respon	ises	58







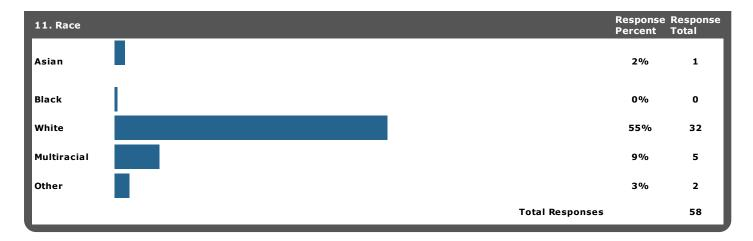
7. Classification Level	Response Percent	Response Total
Other	9%	5
Total Responses		57

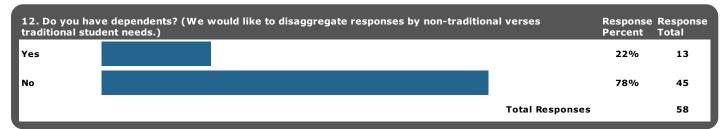


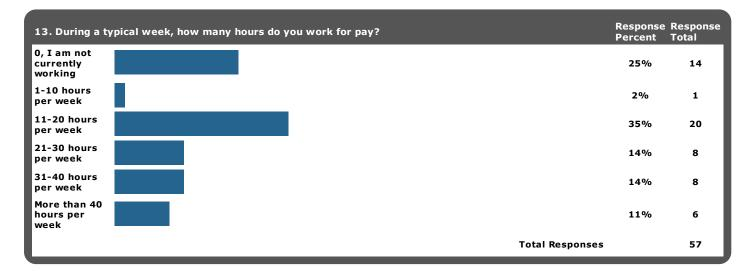
9. Age	Res _i Perc	oonse Response ent Total
19 or Under	17	7% 10
20	10	0% 6
21	10	0% 6
22	12	2% 7
23	10	0% 6
24	0	% 0
25 to 29	7	% 4
30 to 39	22	2% 13
40 to 49	7	% 4
50 to 59	2	% 1
60 or over	2	% 1
	Total Responses	58

10. Hispanic Ethnicity	Response Percent	Response Total
No, am not of Hispanic ethnicity	100%	58
Yes, I am of Hispanic ethnicity	0%	o
Total Responses		58

11. Race	Response Percent	Response Total
American Indian	31%	18







3. What are your top one to three personal goals to achieve as a college student at RSU?	
1.	To feel prepared to take the MCAT. To feel and be prepared to pursue medical school. Lastly to develop skills in scientific research.
2.	To be prepared to find a career that encourages growth and success. It it also critically important to develop professional skills and behaviors that attract business to the graduate.
3.	Feeling comfortable enough to join on-campus classes, having professors who are nice and caring, and gaining an adequate education.
4.	Raise my GPA and feel prepared for grad school.
5.	Receiving practical education for a job using my Bachelor's degree, and adequate preparation for grad school.
6.	- graduate with a degree. Originally a Bachelor's, but I'm ok with an Associates now since it's taking so long - meet people from different walks of life and widen my worldview. I grew up very shelteredFigure out a career field to start with when I'm out of school.
7.	Getting my degree, continuing my education, and being prepared to enter the workforce after graduating in my career field.
8.	1) To continually improve in my graphic design work and come out of college with good job prospects. 2) To take what I learn to heart, regardless of what subject it is, and be able to apply it in ways that will be beneficial to myself and others around me.
9.	Graduate with a BSN degree.
10.	Getting a degree, insight into future careers, and internships/job opportunities.
11.	Graduate
12.	Get into Medical School. Graduate debt free.
13.	Receive education from instructors that value individual student goals. Receive assistance obtaining goal career. Graduating without a huge debt.
14.	Bachelor degree

15.	1. Graduate with good grades 2. Leave collage with much knowledge 3. Complete my degree plan
16.	My top goal to achieve at RSU is gaining my Game Development degree
17.	Get a degree Challenge myself in new areas
18.	Grow as an individual Learn as much as I can about my career choice Make connections with others
19.	Graduation, gain new perspective and skills
20.	I want to learn new things. Meet new people from all walks of life. Take new opportunities.
21.	To gain connections and experience that will help me in the future, to become involved on campus, and to attend classes that are relevant and stimulating.
22.	Prepare for my future career and broaden my overall perspective.
23.	To graduate, to make connections, to step out of my comfort zone
24.	Graduate Experience in Field Acquiring Job
25.	Prepare to be an ethical counselor who is able to meet the goals of my clients in healthy and appropriate ways. Complete practicum that allows for significant growth in the mental health field. Substantial growth in all areas of my life due to subject material that requires critical thinking skills.
26.	Graduate, get to MBA program at RSU, keep paying my tuition hopefully as planned if nothing occurs.
27.	Achieve my bachelor's degree with little debt
28.	Being able to graduate with a bachelor's degree
29.	Get my bachelor's degree, maintain okay grades, and learn how to self care and destress
30.	My biggest goal is to attain hands-on experience in my field through additional internship opportunities or a more lifelike classroom experience. I'm a very hands-on learner, so grasping information without actually doing it myself is tough. Something that has helped me recently in my field of Cyber Security and Information Assurance is using a website called TryHackMe. They have lots of hands-on labs that clearly represent what a cybersecurity scenario might entail in the real world.
31.	1. Finish my degree. 2. Make a change/improvement happen on campus. 3. Maintain good grades.
32.	1. Get my degree 2. Have a plan after graduation 3. Graduate with good grades
33.	Complete my concurrent course.
34.	1. Better equip myself to understand the world through an academic lens. 2. Gain a wide variety of perspectives through literature and art in order to gain a better sense of the world.
35.	Graduate Be debt free Have a good college experience
36.	Graduate Expand Knowledge Build Resume
37.	1. Graduate 2. Learn More about my field. 3. Gain experiences in various potential future careers.
38.	To pass classes. To graduate. To keep pushing and get through my last two years.
39.	My goals were 1. to learn to better analyze works of literature and understand the world as a result of that. 2. become a more socially adept person who manages to have acquaintances, friends, and close friends, in addition to connections with faculty.
40.	1. get my degree 2. learn for my future job I want 3. become educated enough to understand complex issues
41.	Only goal is to keep my mind active during retirement and have fun doing something I enjoy - programming.
42.	Maintain grades, have a social life, have a decent sleep schedule.
43.	Increase my overall GPA, Learn more about my field of study, and be prepared to utilize the knowledge I gained in a classroom setting.
44.	To graduate. Have good grades. Become a game warden.
45.	I wanted to graduate with my BSN but was dismissed from the program without merit or recourse based on the biased and subjective opinion of a clinical adjunct. I sincerely hope that it never happens to anyone else because the degree and quite literally the path in a student's life being ruined by one person's opinion is absolutely WRONG.
46.	Earn a Bachelor's degree Get a teaching certificate Learn skills that will help me in my future employment.
47.	1. Becoming more experienced in my field. 2. Broadening my skills. 3. Using what I learn to help others.
48.	Receive a graduate degree Feel ready to pass the NCE Network with my professors and classmates
49.	Get my BSN!
50.	1. Maintain at least a 3.5 GPA 2. Do as much of my prelim classes online as possible. 3. Graduate with honors